BDQQ Series



Features

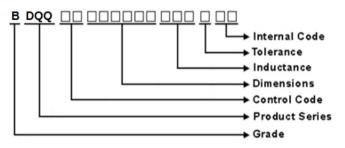
- Chip Size: 1412
- Low profile: 0.65mm and 0.8mm
- Inductance: 0.11uH ~ 1.0uH
- Low Rdc for better power efficiency management
- High saturation current
- Special patented design for bottom termination

Product Identification

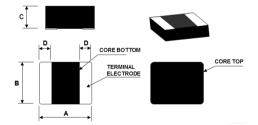
The BDQQ series is the special design to enhance the performance of PFM and PWM applications. It provides lower Rac value at light load and lower Rdc value at heavy load to improve efficiency performance. Furthermore, it provides excellent saturation current to reduce the ripple current and enhance efficiency.

Applications

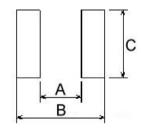
- DC-DC buck converter for power management
- 5G, Cell phone



Chip Shape and Dimensions



Recommended Pad Pattern



Dimensions in mm				Dimensions in mm					
TYPE	Α	В	С	D	TYPE	Α	В	С	
BDQQ001412FE	1.4±0.2	1.2±0.2	0.65 Max.	0.5 Тур.	BDQQ001412FE	0.5	1.5	1.3	
BDQQ00141208	1.4±0.2	1.2±0.2	0.80 Max.	0.5 Typ.	BDQQ00141208	0.5	1.5	1.3	



Molding Power Inductors – BDQQ Series

Electrical Characteristics

Part Number	Inductance (uH)	Tolerance (±%)	Test Frequency (MHz)	RDC (mΩ) Max.	Isat (A) Max.	Irms (A) Max.
BDQQ001412FER11NCA	0.11	30	2	20	6.8	4.5
BDQQ001412FER24MCA	0.24	20	2	27	5.5	4.0
BDQQ001412FER33MCA	0.33	20	2	32	5.0	3.0
BDQQ001412FER47MCA	0.47	20	2	42	3.0	2.6
BDQQ001412FE1R0MCA	1.00	20	2	88	2.0	1.5

Note: Please be noted that the tolerance of 0.11uH is $\pm 30\%$ and others are $\pm 20\%$

- Operating temperature range: -40°C~125°C (Including self-temperature rise)
- Isat for Inductance drop 30% from its initial inductance value without applying current
- Irms for a 40°C temperature rise from 25°C ambient with applying current
- Rated current: Isat or Irms, whichever is smaller
- Absolute maximum voltage: 15VDC

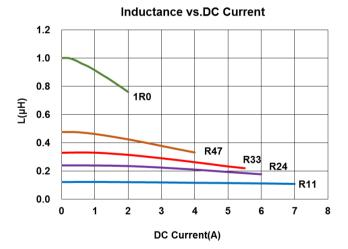
Test Instruments :

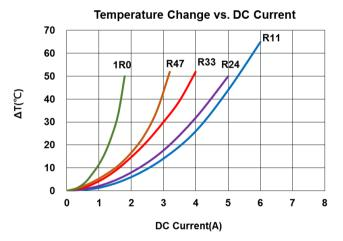
L: WK 6500B/HP4285A (or equivalent), 2MHz

RDC: Chen Hwa 502BC/HP4338B (or equivalent)

Isat: Agilent E4980A+HP42841A (or equivalent)

Irms: Agilent 6641 system DC power supply (or equivalent)





Please be sure to request approval specifications that provide further details of the products. Kindly note that the content of these specifications are subject to change or may be discontinued without prior notice. This product may not be designed/used in medical or high risk applications without Chilisin approval. Please contact our sales department before ordering.



Molding Power Inductors – BDQQ Series

Electrical Characteristics

			Test				
Part Number	Inductance (uH)	Tolerance (±%)	Frequency (MHz)	RDC (mΩ) Max.	Isat (A) Max.	Irms (A) Max.	
BDQQ00141208R33MCA	0.33	20	2	25	5.0	4.0	
BDQQ00141208R47MCA	0.47	20	2	29	4.5	3.3	

Note: When ordering, please specify tolerance code. Tolerance: M=±20%

• Operating temperature range: -40°C~125°C (Including self-temperature rise)

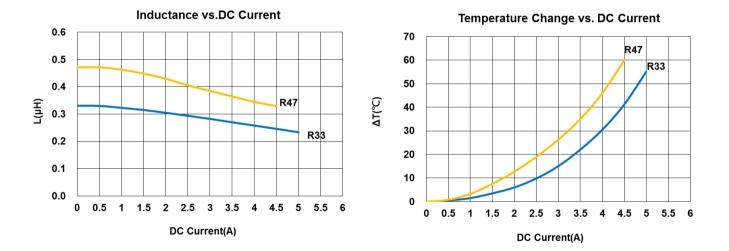
Isat for Inductance drop 30% from its initial inductance value without applying current

- Irms for a 40°C temperature rise from 25°C ambient with applying current
- Rated current: Isat or Irms, whichever is smaller
- Absolute maximum voltage: 15VDC

Test Instruments :

L: WK 6500B/HP4285A (or equivalent), 2MHz RDC: Chen Hwa 502BC/HP4338B (or equivalent) Isat: Agilent E4980A+HP42841A (or equivalent)

Irms: Agilent 6641 system DC power supply (or equivalent)

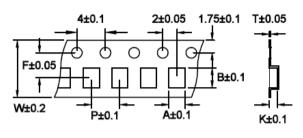


Please be sure to request approval specifications that provide further details of the products. Kindly note that the content of these specifications are subject to change or may be discontinued without prior notice. This product may not be designed/used in medical or high risk applications without Chilisin approval. Please contact our sales department before ordering.

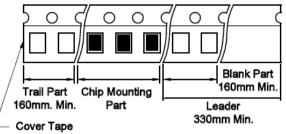


Packaging Specifications

Tape Dimensions

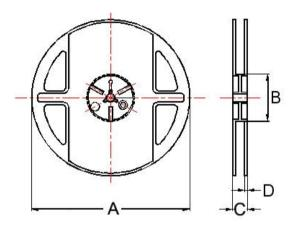


Tape Material Carrier Tape: Polycarbonate Cover Tape: Polyethylene



Tape Material

Reel Dimensions



Dimensions in mm

ТҮРЕ	Tape Dimensions							Reel Dimensions				Quantity
	Α	в	т	w	Ρ	F	к	Α	в	С	D	PCS / REEL
BDQQ001412FE	1.48	1.67	0.20	8	4	3.5	0.82	178	60	12	1.5	4000
BDQQ00141208	1.48	1.69	0.20	8	4	3.5	0.92	178	60	12	1.5	4000

