

Description: 1608 Diplexer

PART NUMBER: DPX1608LJFHR2455L

Features:

- · Compact size
- · RoHS compliant

Applications:

- WLAN, 802.11a/b/g/n/ax
- ISM Band

ELECTRICAL SPECIFICATIONS

Low-Band

LOW-Danu				
Item	Frequency Range (MHz)	Min.	Тур.	Max.
Insertion Loss (dB) at 25°C	2400~2500	-	0.35	0.6
Insertion Loss (dB) at -40~85°C	2400~2500	-	-	0.8
Return Loss (dB)	2400~2500	10	24.1	-
	4800~5000	30	37.2	-
Attenuation	5000~5950	30	38.1	-
	7200~7500	20	38.3	-

In the effort to improve our products, we reserve the right to make changes judged to be necessary. CONFIDENTIAL AND PROPRIETARY INFORMATION



This document contains confidential and proprietary information of Pulse Electronics, Inc. (Pulse) and is protected by copyright, trade secret and other state and federal laws. Its receipt or possession does not convey any rights to reproduce, disclose its contents, or to manufacture, use or sell anything it may describe. Reproduction, disclosure or use without specific written authorization of Pulse is strictly forbidden. For more information:



Description: 1608 Diplexer

PART NUMBER: DPX1608LJFHR2455L

ELECTRICAL SPECIFICATIONS

High-Band

Item	Frequency Range (MHz)	Min.	Тур.	Max.	
Insertion Loss (dB)	4900~5950	_	0.66	0.78	
at 25°C	1000 0000		0.00	0.70	
Insertion Loss (dB)	4900~5950	_	_	0.98	
at -40~85°C	4900~3930	_	_	0.96	
Return Loss (dB)	4900~5950	10	15.2	-	
	824~2170	26	31.9	-	
Attauration	2400~2500	30	43.2	-	
Attenuation	9800~11900	25	28.8	-	
	14700~17850	15	18.5	-	

Common

Item	Frequency Range (MHz)	Min.	Тур.	Max.
Return Loss (dB)	2400~2500	10	24.1	-
	4900~5950	10	15.0	-

Isolation

Item	Frequency Range (MHz)	Min.	Тур.	Max.
High to Low (dB)	2400~2500	38	43.3	-
	4900~5950	38	39.3	-

Operating Temperature Range: -40~85°C

Power Capacity: 3W max.



Description: 1608 Diplexer

PART NUMBER: DPX1608LJFHR2455L

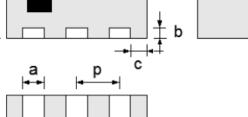
MECHANICAL DIMENSION

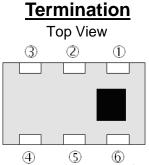
Outline

Dimension

L	W	T	а
1.60±0.15	0.80±0.10	0.60±0.10	0.20±0.10
b	С	р	
0.15±0.10	0.20±0.15	0.50±0.05	

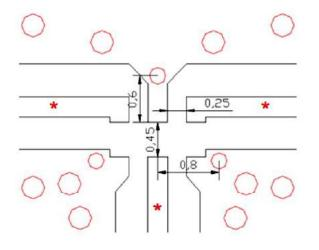
NOTE: Dimensions in mm.

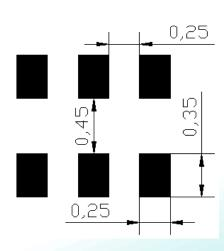




Terminal name	Function
1	Low band
2	GND
3	High band
4	GND
5	Common
6	GND

Reference design of EVB





Unit: mm

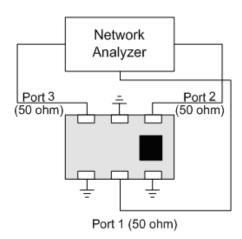
Line width should be designed to match 50Ω characteristic impedance, depending on PCB material and thickness.



Description: 1608 Diplexer

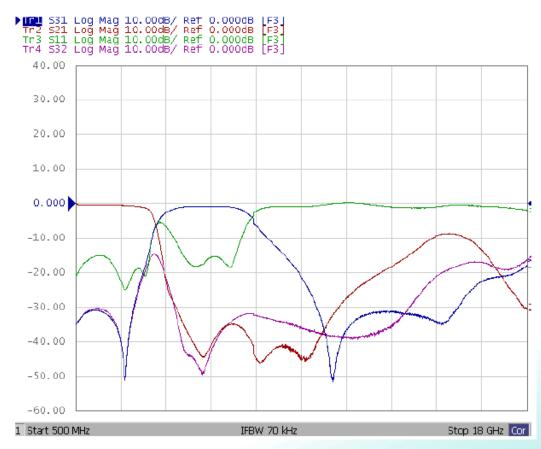
PART NUMBER: DPX1608LJFHR2455L

MEASURING DIAGRAM



Test Instrument:
Agilent E5071C Network Analyzer or equivalent.

ELECTRICAL PERFORMANCES



In the effort to improve our products, we reserve the right to make changes judged to be necessary. CONFIDENTIAL AND PROPRIETARY INFORMATION



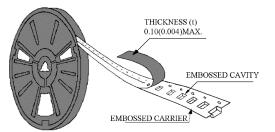


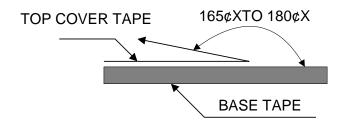
Description: 1608 Diplexer

PART NUMBER: DPX1608LJFHR2455L

PACKING SPECIFICATION

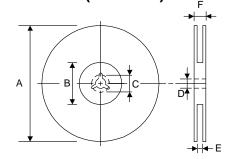
Peel-off force





The force for peeling of cover tape is 10 grams in the arrow direction.

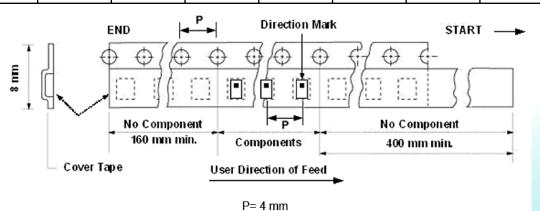
Dimension (Unit: mm)



TYPE	A	В	С	D	E	F
8 mm	178±1	60+0.5 -0	1	13±0.2	9±0.5	12±0.5
12 mm	178±0.3	60±0.2	19.3±0.1	13.5±0.1	13.6±0.1	-

Taping quantity

SERIES	5824 5724	5320 5220	4532	4516	3225	3216 2520	2012 1608	1005 0605
PCS/Reel	5000	3000	1000	2000	2500	3000	4000	10000



In the effort to improve our products, we reserve the right to make changes judged to be necessary. CONFIDENTIAL AND PROPRIETARY INFORMATION





Description: 1608 Diplexer

PART NUMBER: DPX1608LJFHR2455L

RF\	/ISI	ON	HIS'	TOR	Υ
		\mathbf{v}	1110	$\cdot \cup \cdot \setminus$	

Revision Date Description

Version 1 Mar. 17, 2022 - New issue

