

Description: 1608 Diplexer

PART NUMBER: DPX1608LKF3R2460A

Features:

- · Compact Size
- Low loss
- · High Soldering Heat Resistance

Applications:

WLAN

ELECTRICAL SPECIFICATIONS

Low-Band

Item	Frequency Range (MHz)	Min.	Тур.	Max.
Insertion loss (dB)	2400~2500	-	0.74	0.85
Insertion Loss (dB) at -40~85°C	2400~2500	-	-	1.00
Return loss (dB)	2400~2500	13	20.7	-
	30~1000	12	15.1	-
	4800~5000	35	40.6	-
Attenuation (dB)	5000~7125	30	36.9	-
	7200~7500	35	46.4	-
	7500~12000	18	20.3	-

In the effort to improve our products, we reserve the right to make changes judged to be necessary. CONFIDENTIAL AND PROPRIETARY INFORMATION



This document contains confidential and proprietary information of Pulse Electronics, Inc. (Pulse) and is protected by copyright, trade secret and other state and federal laws. Its receipt or possession does not convey any rights to reproduce, disclose its contents, or to manufacture, use or sell anything it may describe. Reproduction, disclosure or use without specific written authorization of Pulse is strictly forbidden. For more information:



Description: 1608 Diplexer

PART NUMBER: DPX1608LKF3R2460A

ELECTRICAL SPECIFICATIONS

High-Band

Item	Frequency Range (MHz)	Min.	Тур.	Max.
Insertion loss (dB)	4900~5150	1	0.95	1.20
Insertion loss (db)	5150~6300	-	0.78	1.00
Insertion loss (dB)	4900~5150	-	-	1.35
at -40~85°C	5150~6300	-	-	1.15
Return loss (dB)	4900~6300	11	16.5	-
	70~1000	40	52.7	-
	1000~2400	40	48.0	-
Attenuation (dB)	2400~2500	35	48.0	-
Attenuation (db)	9800~10300	30	36.3	-
	10300~12700	30	36.3	-
	14700~18900	12	16.3	-

Common

Common				
Item	Frequency Range (MHz)	Min.	Тур.	Max.
Return loss (dB)	2400~2500	13	17.8	-
Ketuiri loss (db)	4900~6300	11	17.2	-

Isolation

1301411011				
Item	Frequency Range (MHz)	Min.	Тур.	Max.
	2400~2500	35	44.8	-
	4800~5150	30	38.6	-
LID to LD (dD)	5150~5950	30	36.5	-
HB to LB (dB)	5950~6300	30	37.5	-
	11900~14250	15	19.2	-
	15000~18000	15	18.7	-

^{*}Impedance for port1 = Match to client's chipset

Operating Temperature Range: -40~85°C

Power Capacity: 3W max.



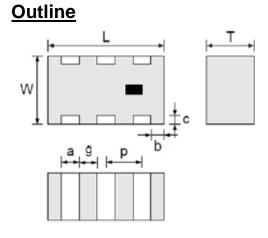


Description: 1608 Diplexer

PART NUMBER: DPX1608LKF3R2460A

MECHANICAL DIMENSION

Dimension

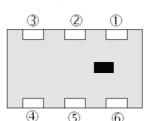


L	W	Т	а
1.60±0.10	0.80±0.10	0.70 max.	0.20±0.10
b	С	g	р
0.20±0.15	0.15±0.10	0.30±0.10	0.50±0.05

NOTE: Dimensions in mm.

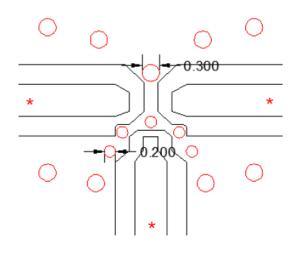
Termination

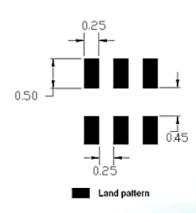
Top View



Terminal name	Function
1	Low band
2	GND
3	High band
4	GND
5	Common
6	GND

Reference design of EVB





Unit: mm

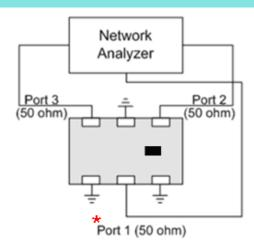
Line width should be designed to match 50Ω characteristic impedance, depending on PCB material and thickness.



Description: 1608 Diplexer

PART NUMBER: DPX1608LKF3R2460A

MEASURING DIAGRAM

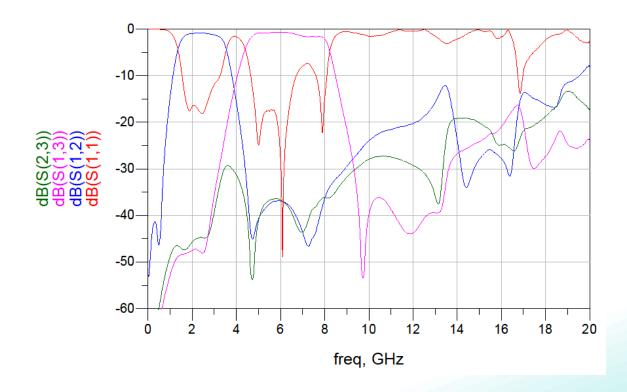


Test Instrument:

Agilent E5071C Network Analyzer or equivalent.

*Impedance for port1 = Match to client's chipset

ELECTRICAL PERFORMANCES





Description: 1608 Diplexer

PART NUMBER: DPX1608LKF3R2460A

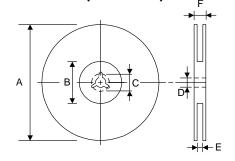
PACKING SPECIFICATION

Peel-off force



The force for peeling of cover tape is 10 grams in the arrow direction.

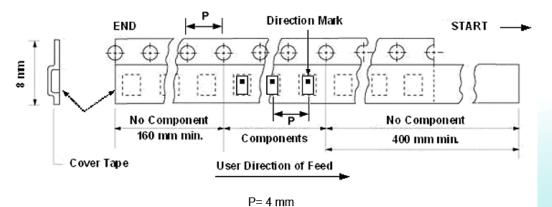
Dimension (Unit: mm)



TYPE	A	ВС		D	E	F
8 mm	178±1	60+0.5 -0	-	13±0.2	9±0.5	12±0.5
12 mm	178±0.3	60±0.2	19.3±0.1	13.5±0.1	13.6±0.1	-

Taping quantity

SERIES	5824 5724	5320 5220	4532	4516	3225	3216 2520	2012 1608	1005 0605
PCS/Reel	5000	3000	1000	2000	2500	3000	4000	10000



In the effort to improve our products, we reserve the right to make changes judged to be necessary. CONFIDENTIAL AND PROPRIETARY INFORMATION





Description: 1608 Diplexer

PART NUMBER: DPX1608LKF3R2460A

		REVISION HISTORY	
Revision	Date	Description	
Version 1	Apr. 13, 2022	- New issue	