

Description: 1608 2.4G&5GHz Diplexer


PART NUMBER: DPX1608LKG9R2460A

Features:

- · Compact Size
- RoHS compliant

Applications:

WiFi 6E



ELECTRICAL SPECIFICATIONS

Low band

Item	Frequency (MHz)	Min.	Тур.	Max.
Insertion Loss (dB)	2400~2500	-	1.08	1.30
Return Loss (dB)	2400~2500	10	28.3	-
	700~1300	20	22.5	-
Attenuation (dB)	4700~4900	30	42.4	-
	7100~7400	30	34.5	-

High band

Item	Frequency (MHz)	Min.	Тур.	Max.
Insertion Loss (dB)	5100~7300	-	1.06	1.30
Return Loss (dB)	5100~7300	10	11.2	-
Attenuation (dB)	1600~2000	26	29.2	-
	2300~3000	25	29.4	-
	10200~14500	25	31.2	-
	15400~21700	15	21.2	-

In the effort to improve our products, we reserve the right to make changes judged to be necessary. CONFIDENTIAL AND PROPRIETARY INFORMATION

This document contains confidential and proprietary information of Pulse Electronics, Inc. (Pulse) and is protected by copyright, trade secret and other state and federal laws. Its receipt or possession does not convey any rights to reproduce, disclose its contents, or to manufacture, use or sell anything it may describe. Reproduction, disclosure or use without specific written authorization of Pulse is strictly forbidden. For more information:

Pulse Worldwide Headquarters 15255 Innovation Drive #100 San Diego, CA 92128 USA Tel:1-858-674-8100 Pulse/Larsen Antennas 18110 SE 34th St Bldg 2 Suite 250 Vancouver, WA 98683 USA Tel: 1-360-944-7551 Europe Headquarters Pulse GmbH & Do, KG Zeppelinstrasse 15 Herrenberg, Germany Tel: 49 7032 7806 0 Pulse (Suzhou) Wireless Products Co, Inc. 99 Huo Ju Road(#29 Bldg,4th Phase Suzhou New District Jiangsu Province, Suzhou 215009 PR China Tel: 86 512 6807 9998



Description: 1608 2.4G&5GHz Diplexer

PART NUMBER: DPX1608LKG9R2460A

ELECTRICAL SPECIFICATIONS

Common

Item	Frequency (MHz)	Min.	Тур.	Max.
Deturn Less (dD)	2400~2500	10	23.8	-
Return Loss (dB)	5100~7300	10	11.2	-

Operating Temperature Range: -40~85°C

Power Capacity: 3W max.



Description: 1608 2.4G&5GHz Diplexer

PART NUMBER: DPX1608LKG9R2460A

MECHANICAL DIMENSION

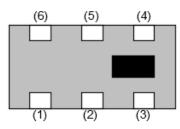


L	W	T	а	
1.60±0.10	0.80±0.10	0.70 max.	0.20±0.10	
b c		g	р	
0.20±0.15	0.15±0.10	0.30±0.10	0.50±0.05	

NOTE: Dimensions in mm.

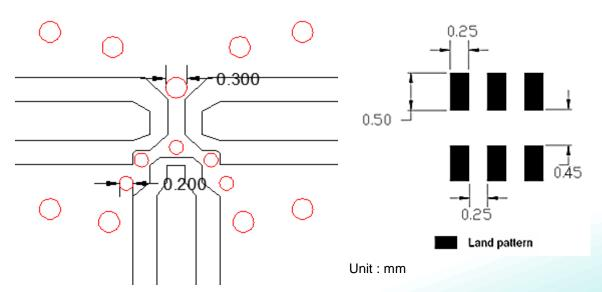






Terminal name	Function
P1	GND
P2	Common
P3	GND
P4	High band
P5	GND
P6	Low band

Reference design of EVB



*Line width should be designed to match 50Ω characteristic impedance, depending on PCB material and thickness.

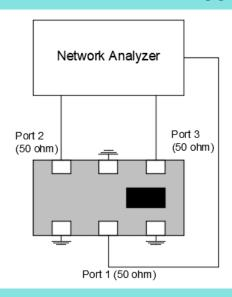




Description: 1608 2.4G&5GHz Diplexer

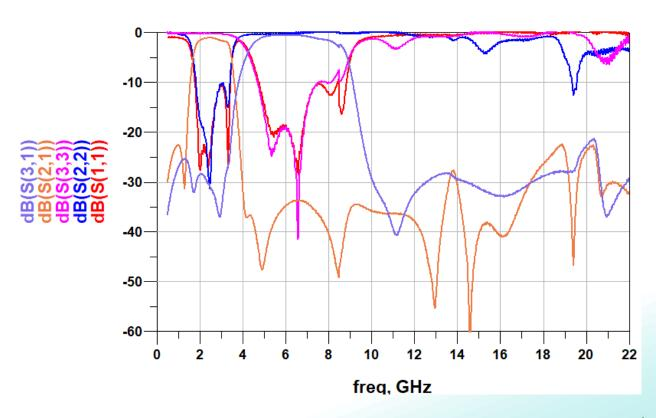
PART NUMBER: DPX1608LKG9R2460A

MEASURING DIAGRAM



Test Instrument: Agilent E5071C Network Analyzer or equivalent.

ELECTRICAL PERFORMANCES





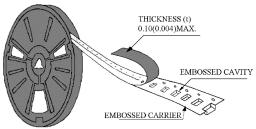


Description: 1608 2.4G&5GHz Diplexer

PART NUMBER: DPX1608LKG9R2460A

PACKING SPECIFICATION

Peel-off force



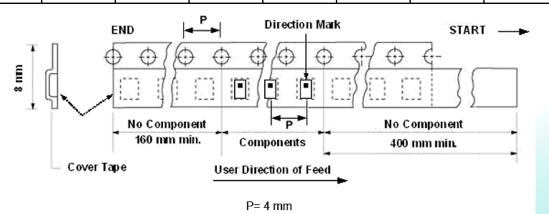
The force for peeling of cover tape is 10 grams in the arrow direction.

Dimension (Unit: mm)

TYPE	А	В	С	D	E	F
8 mm	178±1	60+0.5 -0	-	13±0.2	9±0.5	12±0.5
12 mm	178±0.3	60±0.2	19.3±0.1	13.5±0.1	13.6±0.1	-

Taping quantity

SERIES	5824 5724	5320 5220	4532	4516	3225	3216 2520	2012 1608	1005 0605
PCS/Reel	5000	3000	1000	2000	2500	3000	4000	10000



In the effort to improve our products, we reserve the right to make changes judged to be necessary. CONFIDENTIAL AND PROPRIETARY INFORMATION





Description: 1608 2.4G&5GHz Diplexer

PART NUMBER: DPX1608LKG9R2460A

		REVISION HISTORY	
Revision	Date	Description	
version 1	Aug. 02, 2023	- New issue	_