

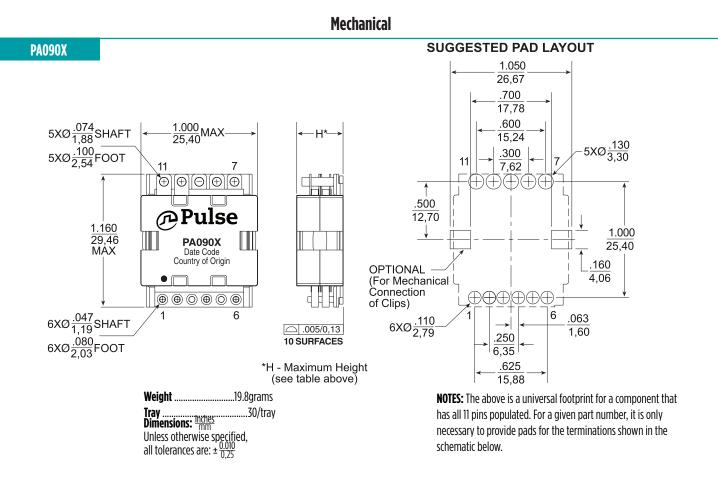


- *Power Rating:* up to 250W
- *•* **Height:** 9.1mm to 10.4mm Max
- *•* **Footprint:** 29.5mm x 26.7mm Max
- *P* Frequency Range: 200kHz to 700kHz
- Isolation (Primary to Secondary): 1750VDC P

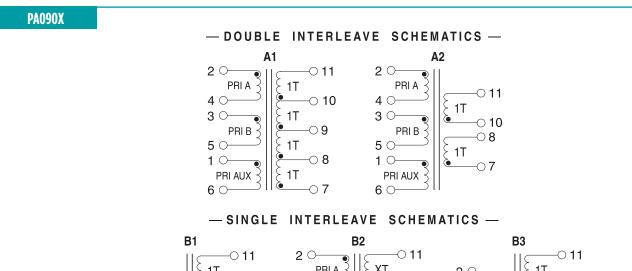
			Electrical Sp	ecifications @ 25	°C – Operating Te	mperature -40°	C to +125°C			
Part Number	Turns Ra	atio		Primary ¹ Inductance (µH MIN)	Leakage² Inductance (µH MAX)	DCR (m Ω MAX)				Maximum
	Primary A	Secondary	Schematic			Primary A	Primary B	Primary Aux.	Secondary	Height (mm)
ouble Interle	ave Designs (Higher E	Efficiency, Lower	DCR and Lower Le	eakage)						
PA0901NL	4T & 4T		A1	216	0.40	13	13	-	4.5	10.2
PA0903NL	5T & 5T (w/5T aux)	17		340	0.50	15	15	235		
PA0905NL	6T & 6T (w/2T aux)	4T (1T:1T:1T:1T)		480	0.60	21	21	78		
PA0907NL	7T & 7T (w/3T aux)	(11.11.11.11)		660	0.80	50	50	100		
PA0909NL	8T & 8T			860	1.10	60	60	-		
PA0908NL	4T & 4T	1T & 1T		216	0.40	13	13	-	0.56 & 0.56	
PA0910NL	5T & 5T (w/5T aux)		A2	340	0.60	15	15	235		10.2
PA0912NL	6T & 6T (w/2T aux)			480	0.60	21	21	78		
PA0914NL	7T & 7T (w/3T aux)			660	0.80	50	50	100		
ingle Interlea	ve Designs (Lower Co	st)								
PA0930NL	4T	4T	B1	54	0.2	13	-	-		
PA0931NL	5T (w/5T aux)	(11:11:11:11)		85	0.3	15	-	470]	
PA0934NL	4T	7Т & 7Т		54	0.2	13	-	-	40 & 40	9.1
PA0935NL	5T (w/5T aux)		B2	85	0.3	15	-	470		
PA0936NL	6T (w/2T aux)			120	0.4	21	-	156		
PA0937NL	7T (w/3T aux)			165	0.55	50	-	200		
PA0947NL	8T			215	0.7	60	-	-		
PA0943NL	5T (w/5T aux)	2T & 1T	B3	85	0.3	15	-	470	1.8 & 0.6	9.1

Notes:

- Inductance is measured, where applicable, with both primary windings connected in 1. series (2 to 5, with 3 and 4 shorted).
- Leakage inductance is measured with both primary windings connected in series 2. (where applicable) with all other windings shorted.



Schematics



PRI A XT 1T 1T \leq 2 0 2 C -0 10 ⊃10 O 10 4 0-PRI A PRI A **8** O 1 0-1T • 4 0--O 9 4 0 PRI AUX XT O 9 10 1T 10 6 PRI AUX 1T **8** C PRI AUX 8 6 0 1T 6 C 07 07

PulseElectronics.com

a YAGEO company



PA09XX Transformer Winding Configuration Matrix

The following is a matrix of the winding configurations that are possible with the Pulse PA09XX Planar Transformer Platform. The package is typically capable of handling between 150-250W of power depending on the application, ambient conditions and

available cooling. Once a configuration is selected, the formulae and charts can be used to determine the approximate power dissipation and temperature rise of the component in a given application.

High Efficiency Double Interleaved Designs												
	SECONDARY WINDINGS											
					Single Winding			Tapped Winding		Dual Winding		
		Turns		11	2T	4T	1:1	1:3	2:2	1T & 1T		
			DCR (m Ω)	0.28	1.12	4.5	1.12	4.5	4.5	1.12		
	Single Winding	4T	5	PA0908	PA0908	PA0901	PA0908	PA0901	PA0901	PA0908		
		5T	7.5	PA0910	PA0910	PA0903	PA0910	PA0903	PA0903	PA0910		
		6T	12	PA0912	PA0912	PA0905	PA0912	PA0905	PA0905	PA0912		
		71	30	PA0914	PA0914	PA0907	PA0914	PA0907	PA0907	PA0914		
5		8T	20	PA0908	PA0908	PA0901	PA0908	PA0901	PA0901	PA0908		
JING		10T	30	PA0910	PA0910	PA0903	PA0910	PA0903	PA0903	PA0910		
NIN		12T	48	PA0912	PA0912	PA0905	PA0912	PA0905	PA0905	PA0912		
ARY		14T	120	PA0914	PA0914	PA0907	PA0914	PA0907	PA0907	PA0914		
PRIMARY WINDINGS		16T	140	PA0916	PA0916	PA0909	PA0916	PA0909	PA0909	PA0916		
	Dual Winding	4T/4T	20	PA0908	PA0908	PA0901	PA0908	PA0901	PA0901	PA0908		
		4T/5T	30	PA0910	PA0910	PA0903	PA0910	PA0903	PA0903	PA0910		
		5T/5T	48	PA0912	PA0912	PA0905	PA0912	PA0905	PA0905	PA0912		
		5T/6T	120	PA0914	PA0914	PA0907	PA0914	PA0907	PA0907	PA0914		
		6T/6T	140	-	-	PA0909	-	PA0909	PA0909	-		

Lower Cost Single Interleaved Designs

								SECONDARY WINDINGS						
				Single Winding			Tapped Winding				Dual Winding			
		Turns		3T	4T	71	1:2	1:3	2:2	7:7	1T & 2T	7T & 7T		
			DCR (m Ω)	3.4	4.5	20	3.4	4.5	4.5	80	4.5	80		
ß	Single Winding	4T	10	-	PA0930	PA0934	-	PA0930	PA0930	PA0934	-	PA0934		
WINDINGS		5T	15	PA0943	PA0931	PA0935	PA0943	PA0931	PA0931	PA0935	PA0943	PA0935		
ΥWI		6T	24	-	-	PA0936	-	-	-	PA0936	-	PA0936		
PRIMARY		7T	60	-	-	PA0937	-	-	-	PA0937	-	PA0937		
		8T	70	-	-	PA0947	-	-	-	PA0947	PA0947	PA0947		

Notes:

1. The primary inductance for any configuration can be calculated as: Primary Inductance (µH MIN) = 3.4 * (Primary_Turns)2

The above base part numbers (PA09XXNL) are available from stock. 2.

3

3. It is possible to add a small gap to the transformer. Gapped transformers are nonstandard and can be made available upon request, but are not typically available

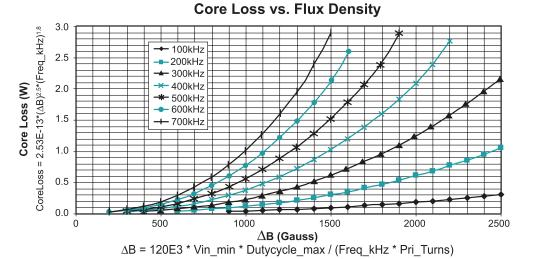
from stock. To request a gapped version of the transformer, add a suffix "G" to the base number (i.e. PA0901GNL). The nominal inductance with the a gap can be calculated as:

Primary Inductance (μ H nominal) = 2.2 * (Primary Turns)

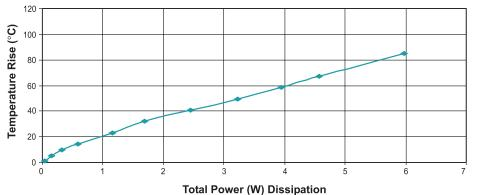
Notes from Tables:

- The above transformers have been tested and approved by Pulse's IC partners and 1. are cited in the appropriate datasheet or evaluation board documentation at these companies. To determine which IC and IC companies are matched with the above transformers, please refer To the IC cross reference on the Pulse web page.
- To determine if the transformer is suitable for your application, it is necessary to 2. ensure that the temperature rise of the component (ambient plus temperature rise) does not exceed its operating temperature. To determine the approximate temperature rise of the transformer, refer to the graphs below.

a YAGEO company







Total Power Dissipation (W) = .001 * (DCRprimary * IRMs_primary² + DCRsecondary * IRMs_secondary²) + Core Loss (W)

Americas - prodinfo_power_americas@yageo.com | Europe - prodinfo_power_emea@yageo.com | Asia - prodinfo_power_asia@yageo.com

Performance warranty of products offered on this data sheet is limited to the parameters specified. Data is subject to change without notice. Other brand and product names mentioned herein may be trademarks or registered trademarks of their respective owners. © Copyright, 2023. Pulse Electronics, Inc. All rights reserved.

YAGEO Corporation and its affiliates do not recommend the use of commercial or automotive grade products for high reliability applications or manned space flight.

4